



Telefónica Deutschland Q4 2015 preliminary results & outlook

25 February 2016

Disclaimer

This document contains statements that constitute forward-looking statements and expectations about Telefónica Deutschland Holding AG (in the following "the Company" or "Telefónica Deutschland") that reflect the current views and assumptions of Telefónica Deutschland's management with respect to future events, including financial projections and estimates and their underlying assumptions, statements regarding plans, objectives and expectations which may refer, among others, to the intent, belief or current prospects of the customer base, estimates regarding, among others, future growth in the different business lines and the global business, market share, financial results and other aspects of the activity and situation relating to the Company. Forward-looking statements are based on current plans, estimates and projections. The forward-looking statements in this document can be identified, in some instances, by the use of words such as "expects", "anticipates", "intends", "believes", and similar language or the negative thereof or by forward-looking nature of discussions of strategy, plans or intentions. Such forward-looking statements, by their nature, are not guarantees of future performance and are subject to risks and uncertainties, most of which are difficult to predict and generally beyond Telefónica Deutschland's control, and other important factors that could cause actual developments or results to materially differ from those expressed in or implied by the Company's forward-looking statements. These risks and uncertainties include those discussed or identified in fuller disclosure documents filed by Telefónica Deutschland with the relevant Securities Markets Regulators, and in particular, with the German Federal Financial Supervisory Authority (Bundesanstalt für Finanzdienstleistungsaufsicht - BaFin). The Company offers no assurance that its expectations or targets will be achieved.

Analysts and investors, and any other person or entity that may need to take decisions, or prepare or release opinions about the shares / securities issued by the Company, are cautioned not to place undue reliance on those forward-looking statements, which speak only as of the date of this document. Past performance cannot be relied upon as a guide to future performance.

Except as required by applicable law, Telefónica Deutschland undertakes no obligation to revise these forward-looking statements to reflect events and circumstances after the date of this presentation, including, without limitation, changes in Telefónica Deutschland's business or strategy or to reflect the occurrence of unanticipated events.

The financial information and opinions contained in this document are unaudited and are subject to change without notice.

This document contains summarised information or information that has not been audited. In this sense, this information is subject to, and must be read in conjunction with, all other publicly available information, including if it is necessary, any fuller disclosure document published by Telefónica Deutschland.

None of the Company, its subsidiaries or affiliates or by any of its officers, directors, employees, advisors, representatives or agents shall be liable whatsoever for any loss however arising, directly or indirectly, from any use of this document its content or otherwise arising in connection with this document.

This document or any of the information contained herein do not constitute, form part of or shall be construed as an offer or invitation to purchase, subscribe, sale or exchange, nor a request for an offer of purchase, subscription, sale or exchange of shares / securities of the Company, or any advice or recommendation with respect to such shares / securities. This document or a part of it shall not form the basis of or relied upon in connection with any contract or commitment whatsoever.

These written materials are especially not an offer of securities for sale or a solicitation of an offer to purchase securities in the United States, Canada, Australia, South Africa and Japan. Securities may not be offered or sold in the United States absent registration under the US Securities Act of 1933, as amended, or an exemption there from. No money, securities or other consideration from any person inside the United States is being solicited and, if sent in response to the information contained in these written materials, will not be accepted.



FY 2015: Maintained momentum while delivering integration & financial targets

MSR +0.1% y-o-y

- MSR broadly stable year-on-year
- Strong partner business performance and continued focus on customer base development
- Maintaining momentum with mobile data monetisation

OIBDA¹
+20.5%
y-o-y

- Strong year-on-year OIBDA growth
- Acceleration of synergies & commercial cost optimisation
- Margin reaches 22.3%

Outlook 2016

- Play leading role within the competitive framework of the German mobile market
- MSR trends continue: Slightly negative to broadly stable
- OIBDA growth 2016 primarily driven by synergies



Keep the Momentum



Integrate quickly



Transform the company

2016: Moving the focus from integration to transformation

Shaping the leading digital 'onlife' telco in Germany





Drive momentum in an attractive and dynamic telecoms market





Shaping the digital transformation for an exceptional customer experience







Lean & efficient operations to drive growth in profitability & FCF





Attractive shareholder return & financial flexibility on strong fundamentals



Well positioned across all segments & channels in a rational but dynamic market





 O₂ - Our premium brand for mobile & fixed consumer and business customers

 Blau - Our value brand in non-premium, complemented by online brands & those tailored to specific target groups

 Partner brands - Leveraging the distribution channels of our partners

Focused multi-brand & multi-channel strategy



${\rm O_2}$ our premium brand for mobile & fixed consumer and business customers







Digital customer journey

- Excellence in customer service with O₂ guru concept
- New digital shop concept

Network experience

- Network integration by mid-16
- At eye level with competition by year-end 2016

You can do!

- Freedom of choice for our customers
- O₂ brand core of leading digital 'onlife' telco

O₂ offers customers digital appeal, network excellence, choice and value



The path to a leading network in Germany








Outstanding connectivity & high-speed access in urban & sub-urban areas

Targets 2016

TEF D to reach eye level with competition



Accelerated LTE 1,800 roll-out for high-speed



LTE 800 for coverage



3G National Roaming & mVoLTE launched



Achievements 2015

- Best-in-class 3G network
- Customer network perception improved
- LTE coverage reaches 75%





Advanced Data Analytics & Internet of Things will complement our core business



Advanced Data Analytics







Digital command centre

- Customer data pool as a key resource
- Best in class analytics to help us build better customer relationships
- Data protection key: Our approach sets new standard in market

Internet of Things



Content solutions

- IoT trends are changing traditional business economics
- Building portfolio in the areas of connectivity and software solutions
- Opportunities include SME & Industrie 4.0

Development of ADA and IoT opportunities will shape our digital future



Q4 2015: Continuing trends in MSR; outstanding OIBDA growth on back of synergies & cost optimisation

MSR (Q4 '15)
-1.0% y-o-y

- Rational but dynamic market environment; partner growth and base mix continues to weigh on MSR
- FY 2015 guidance met

~8m LTE customers

- Continued focus on retention activities to develop premium customer base
- LTE drives data usage; data monetisation opportunity intact

Synergies > 50% of Q4 2015 OIBDA y-o-y¹

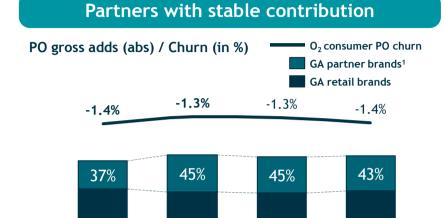
- Synergy targets for 2015 met; significant roll-over effects for 2016
- Moving focus from integration to transformation in 2016

OIBDA² (Q4 '15) +34.1% y-o-y

 Synergies & commercial cost optimisation drive OIBDA growth almost equally in 2015

Telefonica Deutschland

Partner business showing steady growth amidst continued focus on customer base development; DSL retail strong

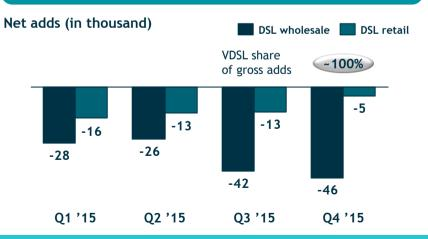


Strong fixed BB proposition bears fruit

Q3 '15

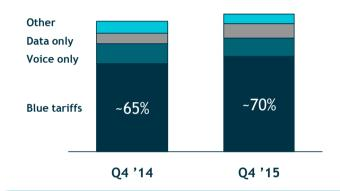
Q4 '15

Q2 '15



Clear focus on developing customer base

O₂ consumer postpaid base (in thousand)



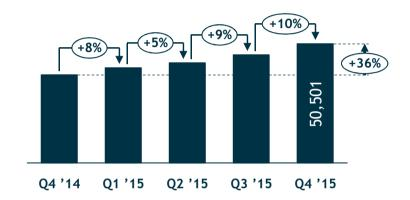
- Postpaid partner growth steady but stable as % of postpaid gross adds
- O2 postpaid churn continues at very low levels
- Strong VDSL net adds of 73k drive further improvement in DSL net add development

Q1 '15

Data monetisation opportunity to drive growth

Data traffic rising continuously

Traffic (TB/quarter)



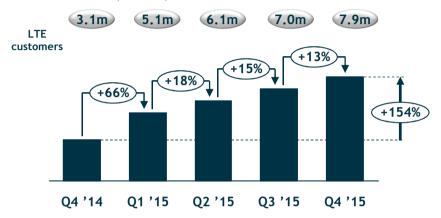
Network improvement supports usage

Average data usage for O₂ consumer LTE customers¹ (MB)



Network improvement supports usage

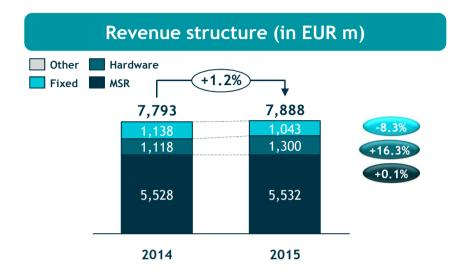




- Music & video streaming drive growth in total data traffic to +36% in 2015
- Average LTE data usage up 52% in 2015; ~8 million LTE customers as of year-end
- Data automatic uptake reaches 77%
 (1 snack) amongst opted-in customer base

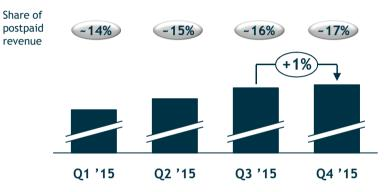


MSR development in line with expectation

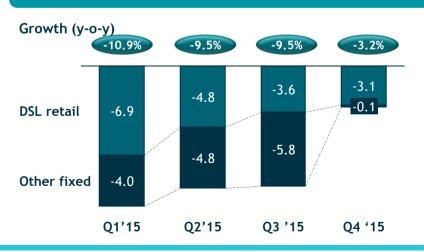


Partner share of postpaid MSR increasing



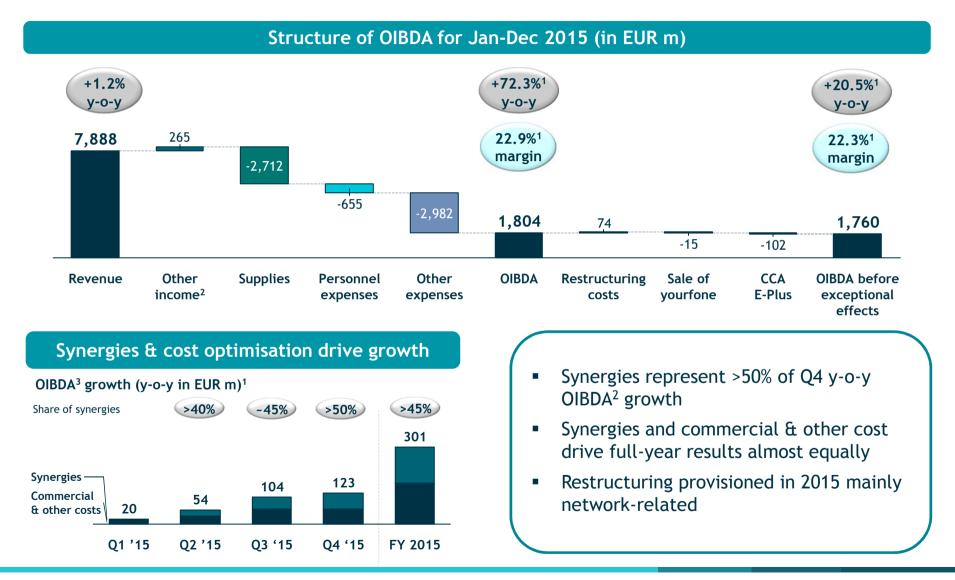


Fixed revenue y-o-y (in %)



- Total revenue growth supported by hardware as result of strong flagship device sales
- MSR still impacted by partner business growth and legacy customer base mix
- Fixed improving on the back of VDSL and spot-market trading in carrier voice

Strong year-on-year OIBDA growth on the back of synergies and commercial cost optimisation



¹ y-o-y comparisons based on 2014 combined figures






² Including EUR 102 million resulting from the agreement with KPN on the final purchase price of E-Plus (CCA)

³ Excluding exceptional effects. For details please refer to additional public material for Q4-2015

Financial leverage returned to target while keeping financial flexibility

Evolution of Free Cash Flow (FCF)¹ YTD December 2015 (in EUR m)



¹ Free cash flow pre dividend, spectrum payment and pre acquisition of E-Plus is defined as the sum of cash flow from operating activities and cash flow from investing activities.

Evolution of Net Debt² (y-o-y in EUR m) - Leverage ratio² returns to 0.7x

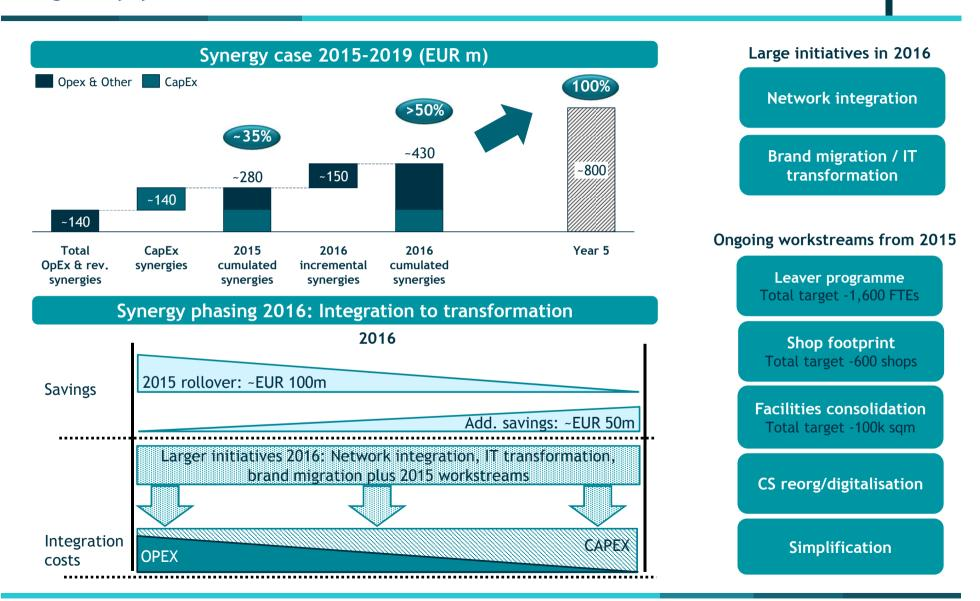


² For definition of Net Debt & Leverage Ratio please refer to additional materials of Q4 15 results.



³ Including EUR 102 million resulting from the agreement with KPN on the final purchase price of E-Plus (CCA)

Cumulated synergies expected to reach >50% of total savings target by year-end 2016



¹OpEx savings are referred to 2014 combined financials excluding restructuring costs



 $^{^{2}\,\}mbox{CapEx}$ synergies net of restructuring activities and exclude investment in spectrum

³ 2014 combined KPIs: 9.1K FTEs. 1.8K shops, >39K mobile sites

2015 outlook met; 2016 outlook reflects shift in focus from integration to transformation

	Baseline 2014* (EUR m)	Outlook 2015** (y-o-y pct. growth)	Actual 2015** (EUR m / y-o-y pct. growth)	Outlook 2016** (y-o-y pct. growth)
MSR	5,528	Broadly stable	5,532 / +0.1% 🗸	Slightly negative to broadly stable
OIBDA	1,461	+15-20%	1,760 / +20.5% 🗸	Low to mid single-digit % growth
CapEx	1,161	Low double-digit pct. decline	1,032 / -11.1% 🗸	% growth in the low tens

- 2016 MSR expected to be slightly negative to broadly stable as result of customer acquisition trends and base mix effect
- 2016 OIBDA growth driven primarily by synergies; transformation projects require upfront cost-phasing
- Majority of 2016 synergies stem from 2015 roll-over effects; additional in-year savings from leaver programme and site restructuring
- Capex growth as a result of investment in LTE roll-out & IT consolidation; no further Capex synergies in 2016

>50% of total target of EUR 800m to be achieved in 2016 (~EUR 430m²)

^{**} Expected regulatory effects (e.g. MTR cuts) are included in the outlook. Restructuring costs from the integration of E-Plus Group are excluded from OIBDA and CapEx excludes investments in spectrum.



^{*} Baseline figures for 2014 are approximate and the result of the aggregation and then consolidation of Telefónica Deutschland and E-Plus Group financials according to Telefónica Deutschland Group accounting policies. Figures are further adjusted by exceptional effects, such as capital gains or restructuring costs based on estimates made by Telefónica management and resulting in combined figures we believe are more meaningful as a comparable basis. For details refer to additional materials published on our website https://www.telefonica.de/investor-relations-en.html

Main takeaways

Mobile data opportunity intact; near-term headwinds as a result of dynamics in non-premium and legacy base mix

Successful execution of significant integration activities in 2015; moving focus from integration to transformation with a range of larger projects to follow in 2016

OIBDA will continue to benefit from synergy initiatives executed in 2015; cumulated synergy level >50% of total target by year-end 2016

Stable dividend proposal of EUR 0.24/share reflects continuity while keeping financial flexibility during transformation phase



Telefónica Deutschland Q4 2015 preliminary results Q&A session





Telefonica Deutschland